Project: Type: Date: Notes:

















Slipfitter

Yoke

Trunnion

Direct mount for round/square poles

House Side Cut Off Shield

Cut Off Shield

IDEAL APPLICATIONS



DESCRIPTION:

The HELIX-LED Series are performance area lights available in T2, T3, T4 or T5 optics ideal for a wide range of applications including commercial and retail parking lots, car dealerships, and roadway lighting.

FEATURES:

- Die cast aluminum housing with polycarbonate lens.
- Tool less entry to access driver/wiring compartment. 1m cab tire cable included for external wiring.
- Universal mounting with options for Slip Fitter, Yoke, Trunnion, Direct Mount for round and square poles. Purchase mounting option separately.
- Fixture can be tilted with any mounting option to direct light where needed.
- Options for lighting controls include 7 PIN receptacle for smart control, twist lock photocell, and motion sensor with remote control.
- 10kV surge protection built into the driver.
- High performance optics designed for zero uplight (U0).
- House cut off (HCO) and Side cut off (SCO) are optional. Housing will come with pre-drilled holes and cut off shield (HCO/SCO) can be installed in the field using supplied hardware.
- Rotating optics in 90° segments to redirect light in any direction (factory installed)

SPECIFICATIONS	HELIX2-LED240
Watts	241W
Lumens	35175 Lm
Efficacy	143 Lm/W
Voltage	120-277V*, 347V
Colour Temp	3000K/4000K*/5000K*
CRI	70
Dimming	1-10V*, 0-10V Dimming
THD	<15%
PF	0.9
Beam Distribution	T2,T3*,T4,T5
LED Life (L80)	100,000 hours
Housing Finish	Bronze*, Custom Colours
Housing Details	Die Cast Aluminum
Lens Details	Clear Polycarbonate Lens
Mounting	Slip fitter, Direct mount for round/square poles, Trunnion mount, Yoke mount
Cable Length	Input Power - 1m Cab Tire Cable (SOOW 3x18 AWG) Dimming - 1m Cab Tire Cable (SJOW 2x18 AWG)
Operating Temp.	-40°C to +50°C
Factory Installed Options	PIR Motion Sensor with Optional Dusk to Dawn Function, Twist Lock Photocell, 7 PIN Receptacle with Shorting Cap ANSI C136. 41-2013 compliant
Options Sold Separately	Slip fitter, Direct mount for round/square poles, Trunnion mount, Yoke mount, Motion sensor remote control
Certifications Logos	cULus, Wet Location, IP65, DLC Premium

*Above specifications are for 120-277V/5K configuration. See Page 7 for specifications of other configurations
















COLOUR OPTIONS

194290 / TGIC DCL#5980-0799-MMI



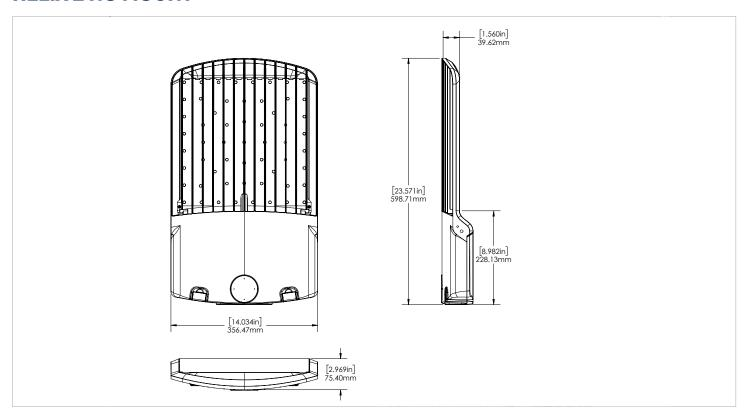






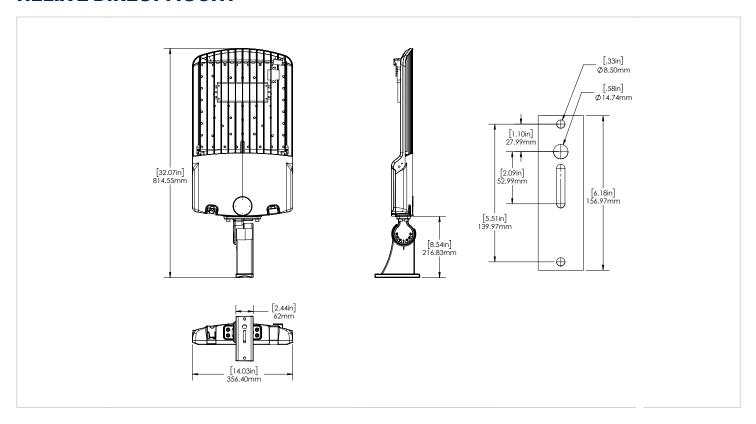
	AMP	ERAGE D	RAW & S	URGE PROTE	CTION		
	CURRENT (A) SURGE PROTECTION					ECTION (kV)	
	120V	208V	240V	277V	347V 120-277V 347		
HELIX2-LED	1.32A	0.76A	0.66A	0.57A	0.46A	10kV	10kV
	TM	-21 ESTI	MATED L	UMEN MAIN	TENACE		
		50,000 Hours		75,000 Hours	100,000 Hours		
HELIX2-LED		90.1%		85.5%	81.0%		
EPA (ft²)							
		0° Tilt		45° Tilt 90° Tilt		Tilt	
HELIX2-LED		0.64		2.46	2.46 3.14		
			WEIGH	HT (lbs)			
HELIX2-LED				20.5			

HELIX 2 NO MOUNT

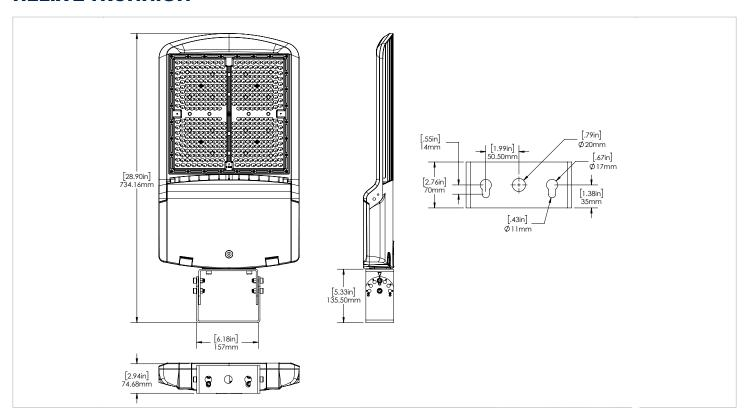




HELIX 2 DIRECT MOUNT

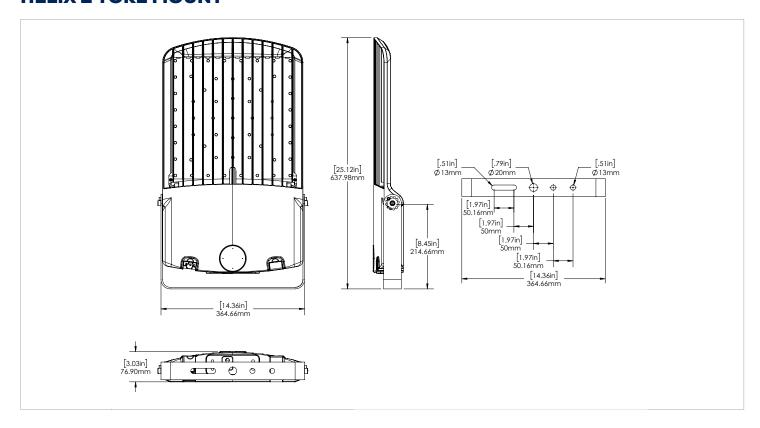


HELIX 2 TRUNNION

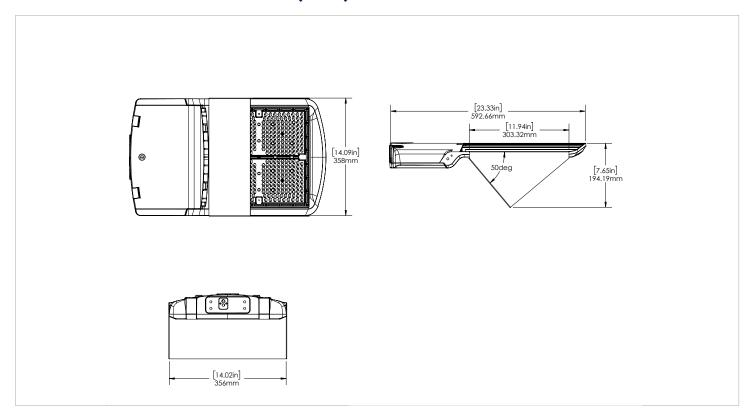




HELIX 2 YOKE MOUNT

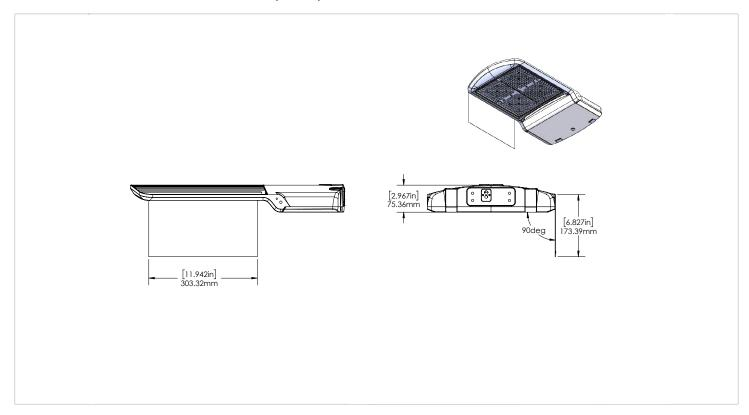


HELIX 2 WITH HOUSE CUTOFF (HCO)





HELIX 2 WITH SIDE CUTOFF (SCO)





		SPE	CIFICATIO	NS				
Model Number	Voltage (V)	Power (W)	Light Output (lm)	Efficacy (lm/W)	THD (%)	PF	CCT (K)	B-U-G
HELIX2-LED240-B-3K-T2-XXX-DIM- [Blank, DMS, PC, 7PIN]	120-277	241	34462	143.0	15.0	0.900	3000	4-0-4
HELIX2-LED240-B-4K-T2-XXX-DIM- [Blank, DMS, PC, 7PIN]	120-277	241	34601	143.7	15.0	0.900	4000	4-0-4
HELIX2-LED240-B-5K-T2-XXX-DIM- [Blank, DMS, PC, 7PIN]	120-277	241	34877	144.9	15.0	0.900	5000	4-0-4
HELIX2-LED240-C-3K-T2-XXX-DIM- [Blank, DMS, PC, 7PIN]	347	232	34263	147.8	15.0	0.900	3000	4-0-4
HELIX2-LED240-C-4K-T2-XXX-DIM- [Blank, DMS, PC, 7PIN]	347	231	34382	148.7	15.0	0.900	4000	4-0-4
HELIX2-LED240-C-5K-T2-XXX-DIM- [Blank, DMS, PC, 7PIN]	347	231	34620	149.8	15.0	0.900	5000	4-0-4
HELIX2-LED240-B-3K-T3-XXX-DIM- [Blank, DMS, PC, 7PIN]	120-277	241	35006	145.3	15.0	0.900	3000	4-0-4
HELIX2-LED240-B-4K-T3-XXX-DIM- [Blank, DMS, PC, 7PIN]	120-277	241	35175	146.1	15.0	0.900	4000	4-0-4
HELIX2-LED240-B-5K-T3-XXX-DIM- [Blank, DMS, PC, 7PIN]	120-277	241	35511	147.5	15.0	0.900	5000	4-0-4
HELIX2-LED240-C-3K-T3-XXX-DIM- [Blank, DMS, PC, 7PIN]	347	231	34544	149.3	15.0	0.900	3000	4-0-4
HELIX2-LED240-C-4K-T3-XXX-DIM- [Blank, DMS, PC, 7PIN]	347	231	34681	150.1	15.0	0.900	4000	4-0-4
HELIX2-LED240-C-5K-T3-XXX-DIM- [Blank, DMS, PC, 7PIN]	347	231	34953	151.3	15.0	0.900	5000	4-0-4
HELIX2-LED240-B-3K-T4-XXX-DIM- [Blank, DMS, PC, 7PIN]	120-277	241	34169	141.6	15.0	0.900	3000	4-0-5
HELIX2-LED240-B-4K-T4-XXX-DIM- [Blank, DMS, PC, 7PIN]	120-277	241	34355	142.3	15.0	0.900	4000	4-0-5
HELIX2-LED240-B-5K-T4-XXX-DIM- [Blank, DMS, PC, 7PIN]	120-277	241	34725	143.8	15.0	0.900	5000	4-0-5
HELIX2-LED240-C-3K-T4-XXX-DIM- [Blank, DMS, PC, 7PIN]	347	231	34097	147.9	15.0	0.900	3000	4-0-5
HELIX2-LED240-C-4K-T4-XXX-DIM- [Blank, DMS, PC, 7PIN]	347	231	34256	148.4	15.0	0.900	4000	4-0-5
HELIX2-LED240-C-5K-T4-XXX-DIM- [Blank, DMS, PC, 7PIN]	347	231	34572	149.8	15.0	0.900	5000	4-0-5
HELIX2-LED240-B-3K-T5-XXX-DIM- [Blank, DMS, PC, 7PIN]	120-277	241	32595	135.2	15.0	0.900	3000	5-0-5
HELIX2-LED240-B-4K-T5-XXX-DIM- [Blank, DMS, PC, 7PIN]	120-277	241	32785	136.3	15.0	0.900	4000	5-0-5
HELIX2-LED240-B-5K-T5-XXX-DIM- [Blank, DMS, PC, 7PIN]	120-277	241	33166	137.9	15.0	0.900	5000	5-0-5
HELIX2-LED240-C-3K-T5-XXX-DIM- [Blank, DMS, PC, 7PIN]	347	232	32224	139.1	15.0	0.900	3000	5-0-5
HELIX2-LED240-C-4K-T5-XXX-DIM- [Blank, DMS, PC, 7PIN]	347	231	32351	140.0	15.0	0.900	4000	5-0-5
HELIX2-LED240-C-5K-T5-XXX-DIM- [Blank, DMS, PC, 7PIN]	347	231	32603	141.1	15.0	0.900	5000	5-0-5

LEGEND

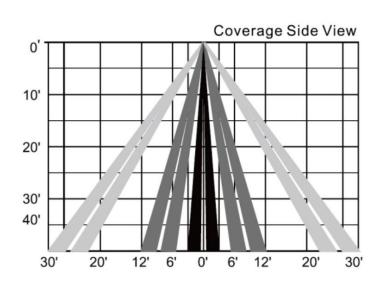
LEGEND
B-120-277V, C-347V
3K-3000K, 4K-4000K,5K-5000K
T2-Type II, T3-Type III, T4-Type IV, T5-Type V
XXX - Housing Finish
DIM - 1-10V Dimming for 120-277V, 0-10V Dimming for 347V
DMS - Dimming motion Sensor
PC - Photocell




BRI810/BRI820 SENSOR SPECIFICATIONS

D	DHFS SENSOR SPECIFICATIONS								
POWER SUPPLY	100-347 VAC, SINGLE PHASE, 60HZ								
HIGH FREQUENCY SYSTEM	5.8GHZ +/-75MHZ								
DIM CONTROL OUTPUT	0-10V DC DIMMING, 25MA								
DETECTION RADIUS/ANGLE	MAX 8M (26FT) AT 360°								
MOUNTING HEIGHT	PIR: MAX 15M (50FT)								
HUMIDITY	MAX 95% RELATIVE HUMIDITY								
OPERATING TEMP.	-40°C TO +70°C								
CYCLES	200,000 ON/OFF CYCLES								
CERTIFICATIONS	CRUUS, FCC								
PROGRAMMING	WIRELESS PROGRAMMING USING RC-100 REMOTE								

LIGHTS DETECTION RANGE & RADIUS/ANGLE

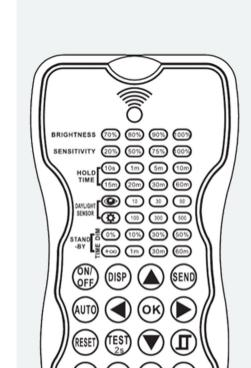




DEFAULT SENSOR SETTINGS								
BRIGHTNESS	SENSITIVITY	HOLD TIME	DAYLIGHT SENSOR	STAND-BY DIM	STAND-BY TIME			
100%	100%	5 minutes	Disabled	DIM: 30%	60 minutes			



RC100 REMOTE SPECIFICATIONS



FEATURES

BRIGHTNESS:

Sets the highest light fixture brightness when motion is detected.

SENSITIVITY:

Sets the sensitivity to which the sensor will detect motion.

HOLD TIME:

The time the light fixture will remain at the brightness setting after it detects motion..

DAYLIGHT SENSOR:

The lux setting that the light fixture will turn on/off. If the ambient lux is more than the defined lux setting, the fixture & sensor function will turn off and remain off until the ambient lux is below the setting. To disable the lux sensor, select the SUN icon. To set the lux to match current room conditions, select the EYE icon.

STAND-BY DIM:

The Dim level that the light fixture will dim down after the Hold Time has expired.

To disable dimming and only have ON/OFF, select the 0% icon.

STAND-BY TIME:

The time the light fixture will remain in the dim down state before it shuts off. To disable the light from shutting off, select the INFINITY icon.

RC100 REMOTE CONTROL SPECIFICATION							
Power Supply	2 x AAA 1.5V Batteries						
Communication Protocol	940 nm Infrared Tx & Rx						
Communication Range	Up to 15m (50 ft)						
Operating Temp.	0 °C to 50°C (32°F to 122°F)						
Dimensions	123x70x20.3mm (4.84"x2.76"x0.8")						



FUNCTION KEY

ON/

Light fixture will be set to permanently stay ON or OFF. Must press AUTO button to go back to sensor mode.




Displays the current remote-control parameters.



Navigate through the remote-control parameters and sets them to the desired settings.

the SEND button needs to be pushed.

the new settings have been set.





Light fixture sensor is set to sensor mode with the last sent parameters. This must be pressed to exit the ON/OFF setting.

NOTE: These settings are not yet set on the light fixture sensor. The remote needs to be pointed at the light fixture sensor, and the light fixture sensor is a sensor in the light fixture sensor in the light fixture sensor is a sensor in the light fixture sensor in the light fixture sensor is a sensor in the light fixture sensor in th

Uploads the selected remote-control parameters to the light fixture sensor. The light fixture will turn on and off as confirmation



Resets the light fixture sensor parameters. Default Settings

BRIGHTNESS	SENSITIVITY	HOLDTIME	DAYLIGHT SENSOR	STAND-BY DIM	STAND-BY TIME
100%	100%	5 minutes	Disabled	DIM: 30%	60 minutes



For Testing sensitivity only. The Standby period and daylight sensor are disabled in this mode. Must press AUTO button to go back to sensor mode.



Photocell Function: If this function is turned on, it is set to a specific lux setting (10, 30, 50, 100, 300, 500). When the lux level exceeds this setting, the sensor will wait and monitor for 1 minute to confirm the lux level is not temporary. After 1 minute, the lights will turn off even when the space is occupied. When the lux level goes below this setting, the light will turn on and remain on without any detected motion. This feature is disabled by default and is intended for outdoor use only.

Four modes are available with pre-set parameters. Any mode can be customized by following the steps below:







1. Select mode 1, 2, 3, or 4.







3. Select OK to confirm the new settings on that mode.

NOTE: These settings are not yet set on the light fixture sensor. The remote needs to be pointed at the light fixture sensor, and the SEND button needs to be pushed.

NOTE: Modes 2, 3, and 4 all have the same default settings. See instructions to change defaults.

MODE DEFAULT SETTINGS	BRIGHTNESS	SENSITIVITY	HOLD TIME	DAYLIGHT SENSOR	STAND-BY DIM	STAND-BY TIME
MODE1)	100%	100%	5 minutes	Disabled	DIM: 30%	Disabled



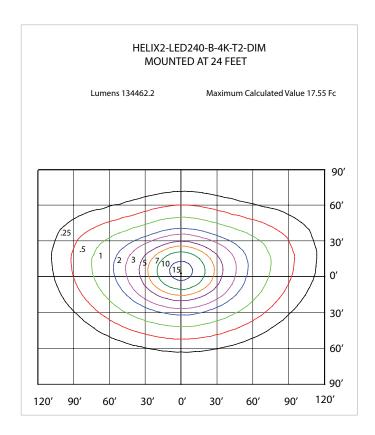


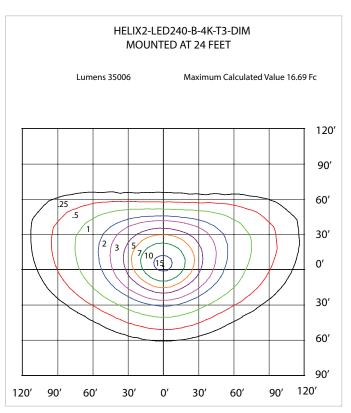
70% 20% 10 seconds Disabled Disabled

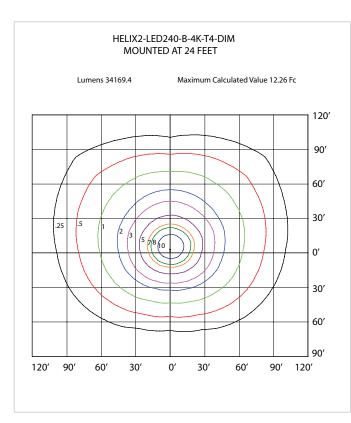


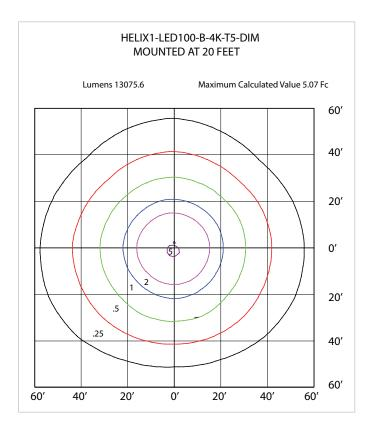














ORDERING GUIDE:

HELIX2	LED240						DIM	
HELIAZ	LED240						DIM	
Fixture	Wattage	Voltage	Color Temp.	Beam	Options	Finish	Dimming	Controls
	LED240	B- 120-277V* C - 347V	3K - 3000K 4K - 4000K* 5K - 5000K*	T2 - Type 2 T3 - Type 3 T4 - Type 4 T5 - Type 5 T3R - Type III Distribution Rotated Right T3L - Type III Distribution Rotated Left T4R - Type IV	BLANK HCO - House Cutoff** SCO - Side Cutoff**	BRZ - Bronze* CC - Custom Color	DIM - 0-10V Dimming	BLANK DMS - Dimming PIR Motion Sensor 7PIN - 7 PIN Receptacle For Smart Control Systems PC - Twist Lock
* Standard Con		the installation of		Distribution Rotated Right T4L - Type IV Distribution Rotated Left T2R - Type II Distribution Rotated Right T2L - Type II Distribution				
	me with pre-drille			Rotated Left				
Note: HCO/SCO with hardware will be shipped in separate packaging								

Note: HCO/SCO with hardware will be shipped in separate packaging At least one remote per order is needed with DMS control

Ordering Guide For Accessories Check the items that you wish to order:
 020013 HELIX2 YOKE MOUNT BRZ 020010 HELIX1/2 DIRECT MOUNT F/ROUND AND SQUARE POLE BRZ 020011 HELIX1/2 TRUNNION MOUNT BRZ 020009 HELIX1/2 SLIP FITTER BRZ 087016 RC-100 MOTION SENSOR REMOTE CONTROL