Date:



### **ORA3-LED50** LED Wall/Flood Light





**KNUCKLE** MOUNT



YOKE MOUNT

. . . . . . . . . . . .

Applications: Perimeter lighting in condos, townhouses, malls, commercial buildings.

### **DESCRIPTION:**

The ORA-LED series is a fully adjustable multi-purpose fixture that replaces traditional wall packs or floods. The ORA features a sleek elegant design with multiple mounting options.

### **FEATURES:**

- Fixture head may be aimed down or aimed out as needed.
- Three mounting options available knuckle, yoke and wall mount.
- Wall light/flood light with wide beam optics.
- Wall mount version comes with back box that has 4 conduit entries on left and right sides, bottom and the back
- 347V unit comes with a thicker back box and is available in the wall mount version only.
- Architectural wall mount box (without conduit entries) available as an option sold separately.
- 0-10V dimming is standard.
- 0.15 meter power cord for knuckle and wall mount units and 0.5 meter power cord for yoke mount units.
- The ORA-LED Series can also be used as a sign light with different ARMS. Please view page 4 for dimensional drawings

SPECIFICATIONS	ORA3-LED50
Watts	50.9
Lumens	6455.9
Efficacy (Lm/W)	127
Replaces Up To	150W MH
Total Harmonic Distortion	15.3%
CRI	70
Power Factor	0.91
Voltage	120-277*, 347V**
ССТ	4000K*
Dimming	0-10V Dimming*
LED Life @ 100, 000 Hours	77%
Finish	Bronze*, Custom Colour
Housing Details	Die Cast Aluminum
Lens Details	Clear PC Lens
Mounting	Knuckle, Yoke, Wall Mount, Narrow Wall Mount Box
Operating Temp.	-40°C to +40°C
Certifications	UL, Wet Location, 5 Year Warranty, cULus Certified as per UL1598 & CSA C22.2 NO. 250.0, DLC 5.1
Factory Installed Options	Photocell, Dimming PIR Motion Sensor**
Options Sold Separately	Architectural Wall Mount Box (without conduit entries)
* Standard Configuration ** The NWMB back box must be ordered when ordering 347V, Photocell or Motion Sensor.	05 🎰
347V FIXTURES ARE DLC STANDARD	E361278



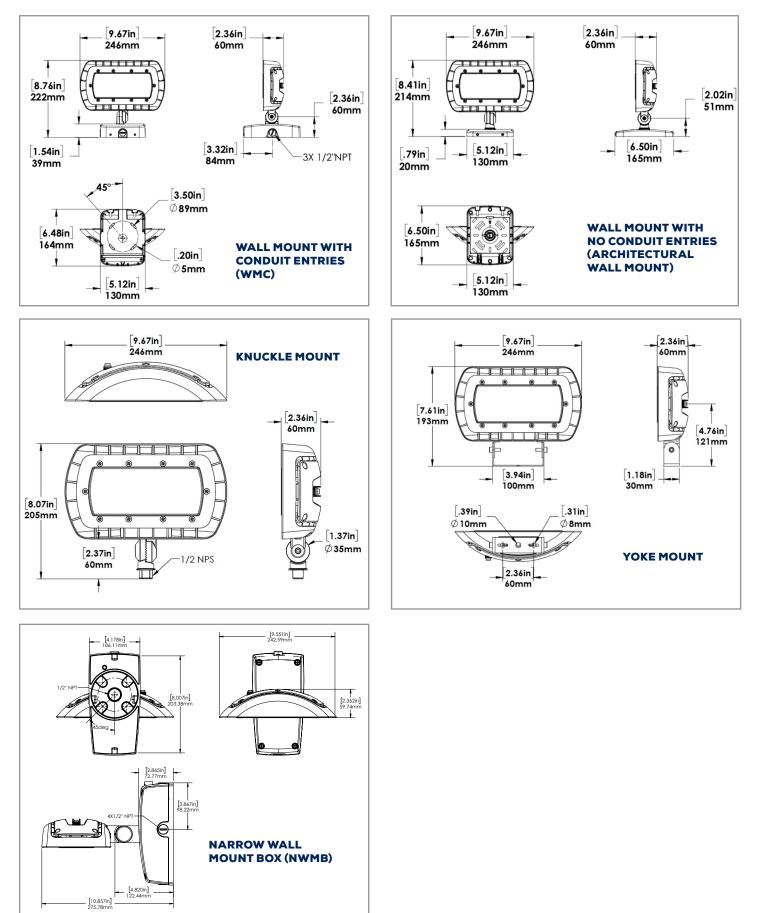
2

SPECIFICATIONS									
Model Number	Voltage (V)	Power (W)	Light Output (Im)	Efficacy (lm/W)	THD (%)	PF	CCT (K)	B-U-G	
ORA3-LED50-B-4K-XXX- DIM-[KN;YK;WMC;NWMB]- [PC;Blank]	120-277	51	6456	127.0	15.3	0.915	4000	2-1-1	
ORA3-LED50- C-4K-XXX-DIM- [KN;YK;WMC;NWMB]- [PC;Blank]	347	56	6471	115.5	14.5	0.954	4000	2-1-1	

AMPERAGE DRAW & SURGE PROTECTION									
		CURRENT (A)				SURGE PROTECTION (kV)			
	120V	208V	240V	277V	347V	120-277V	347V		
ORA3-LED50	0.44A	0.26A	0.22A	0.19A	0.16A	4kV			
WEIGHT (lbs)									
ORA3-LED50			6.1						
LUMEN MAINTENANCE									
	50,000	)		75,000 100,000			),000		
ORA3-LED50	87.8%	)		82.2%		76.99	%		



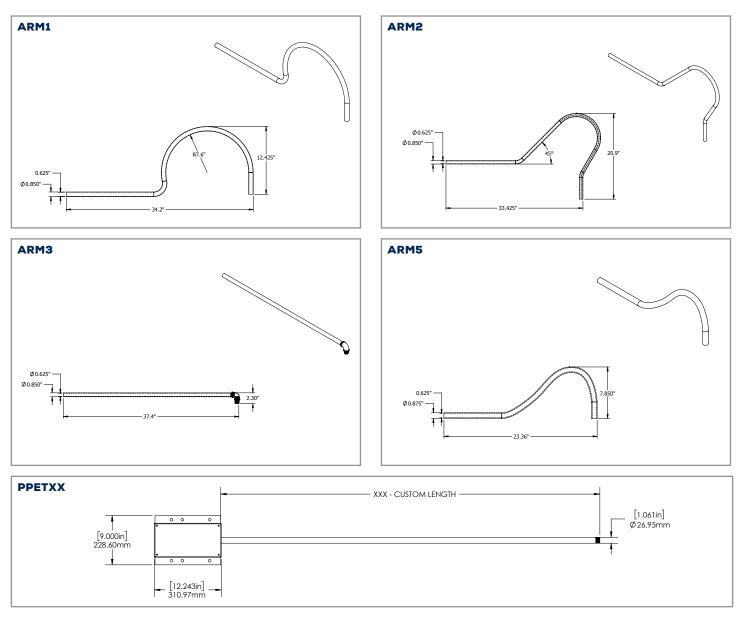
# **DIMENSIONS:**



ω



# **SIGN LIGHT DIMENSIONS:**

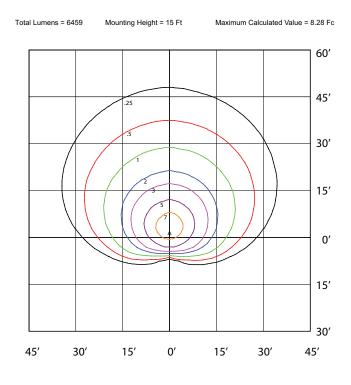


# **APPLICATION:**

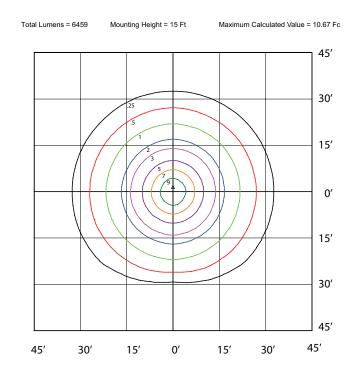




#### ORA3-LED50-B-4K-DIM MOUNTED AT 15 FEET 45 DEGREE TILT

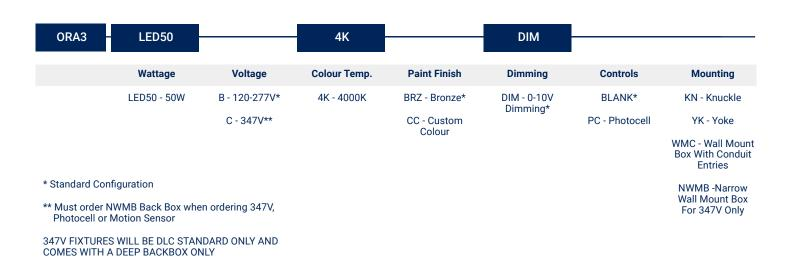


#### ORA3-LED50-B-4K-DIM MOUNTED AT 15 FEET





## **ORDERING GUIDE:**



# **ORDERING GUIDE - SIGN LIGHT:**

ORA3	LED50	В	4K		DIM		
	Wattage	Voltage	Colour Temp.	Paint Finish	Dimming	Mounting	Arm
	LED50 - 50W	B - 120-277V	4K - 4000K	BRZ - Bronze* CC - Custom Colour	DIM - 0-10V Dimming*	KN - Knuckle	ARM1 ARM2 ARM3
							ARM5 PPETXX - Parapet Mount with Custom Arm Length

### FIELD INSTALLED ACCESSORIES

#### **Ordering Guide For Accessories**

Check the items that you wish to order:

002255 - ORA 3/4 ARCHITECTURAL WALL MOUNT BRZ (This accessory is compatible only with ORA with Knuckle mount)