P6R LED BOLLARD

LED Bollard





APPLICATIONS

The P6R bollard is an architectural bollard suitable for landscape and pathway lighting with glare free distribution. Ideal for use in townhouses, condominiums and parkettes.

SPECIFICATIONS

Construction

Unit is a 6" round bollard with a flat top. Body is made from extruded aluminum (.125 wall thickness) and fits over anchor base. It is secured with stainless steel set screws. Body has a powder coat finish. Upper body is a modular sealed unit to prevent moisture.

Optics

Reflector is a spun aluminum cone, anodized, type V distribution. Internal house shield is available as 90 or 180 degrees.

Lens

Clear acrylic lens. Frosted lens also available.

LEDS

DIMENSIONS

Unit consists of 48 LEDs that deliver 1,040 lumens. Color temperature of LEDs is 5000K.

Electrical

Unit has high efficiency drivers that are 120 - 277 volts. 347V option available. System wattage is 15W.

Mounting

Spun steel base with three anchor bolts (1/2" x 12"). Lower body is secured to base with stainless steel set screws.

Finish

Standard powder coat finishes are Bronze, Black and White. Custom colors are available upon request.

Options

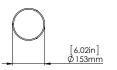
Frosted lens, 90 degree cutoff, 180 degree cutoff.

The	P6R LED	bollard	is an	archite	ctural	bolla	rd in	a sl	eek
	design th	iat provi	desi	uniform	, glare	free	illum	inat	tion.

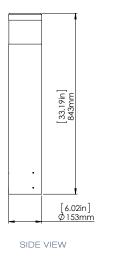
Project	
Туре	
Date	
Notes	

Input Watts	15W
Lumens	1,040
Efficiency	70 lumens per watt
	•

Operating Temperature	-40°C - +40°C
Warranty	5 Years
Color Temperature	5000K (standard)
LED life	100,000 hours



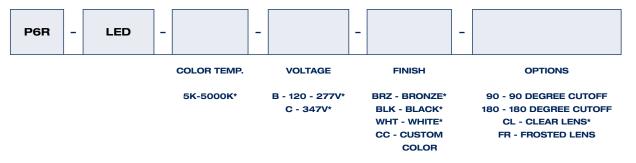
TOP VIEW







ORDERING GUIDE



* Standard configuration